## **GETTING TO RUTGERS** -**Transportation Options**



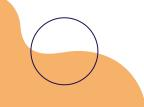


### Arriving in the U.S.

#### Plan your arrival

- Once you have received your F-1 or J-1 visa, you can travel to the US with your valid passport and your Rutgers I-20 or DS-2019. You can ONLY enter the US up to 30 days before the start date on your I-20 or DS-2019.
- Flying into Newark Liberty International Airport is usually the easiest, fastest, and least expensive option to get to both Newark and New Brunswick, compared to the other airports.





### **Airports and Public Transit**



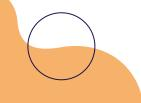
There are four major international airports accessible to Rutgers - New Brunswick and RBHS

- Newark Liberty International Airport (EWR) Newark, NJ
- John F. Kennedy International Airport (JFK) NYC, NY
- LaGuardia Airport (LGA) NYC, NY
- Philadelphia International Airport (PHL) Philadelphia, PA

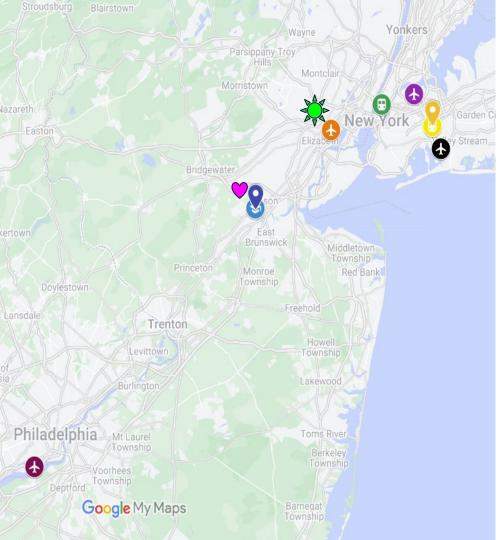


#### **Public Transportation**

- Uber/Lyft/Taxi
- Bus
- Airport Shuttle/Van
- Train



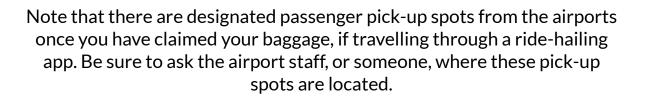
Full details on: https://global.rutgers.edu/getting-campus

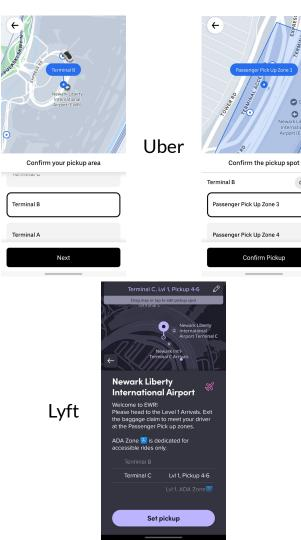


#### Rutgers, Nearby Airports, Train Stations

- 📀 Rutgers New Brunswick
- 8 Newark Liberty International Airport
- John F. Kennedy International Airport
- Jamaica Station (AirTrain)
- 🕑 Jamaica Station
- New York Pennsylvania Station
- New Brunswick Train Station
- 🚯 LaGuardia Airport
- Philadelphia International Airport
  - Purple Heart New Brunswick/Piscataway
- Green Sun RBHS/Newark

Distances from Airport to Campus			
Airport	Campus	Distance	
Newark Liberty International Airport	Rutgers - New Brunswick	~ 30 Miles / 50 Kilometers	
	Rutgers - Newark	~ 4 Miles / 6 Kilometers	
	Rutgers - Camden	~ 90 Miles / 150 Kilometers	
JFK International Airport	Rutgers - New Brunswick	~ 55 Miles / 90 Kilometers	
	Rutgers - Newark	~ 30-35 Miles / 50-60 Kilometers	
	Rutgers - Camden	~ 110 Miles / 180 Kilometers	
LaGuardia Airport	Rutgers - New Brunswick	~ 50 Miles / 80 Kilometers	
	Rutgers - Newark	~ 25 Miles / 40 Kilometers	
	Rutgers - Camden	~ 110 Miles / 180 Kilometers	
Philadelphia International Airport	Rutgers - New Brunswick	~ 75 Miles / 120 Kilometers	
	Rutgers - Newark	~ 100 Miles / 160 Kilometers	
	Rutgers - Camden	~ 13 Miles / 20 Kilometers	





🕞 Lufth

🕑 Delta Φ

Change

Confirm Pickup

### Don't get confused!

#### Do you know the difference between:

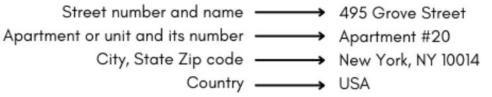
- New York and Newark?
  - New York City is the most populous city in the state of New York, whereas Newark is the most populous city in the state of New Jersey. Both New York City and Newark are within the New York Metropolitan Area, hence Newark Liberty International Airport is also sometimes referred to as New York - Newark Liberty International Airport.
  - Keep in mind: New York has a train station called New York Penn Station (in New York), and Newark also has a train station called Newark Penn Station (in New Jersey)
- New Brunswick and Piscataway?
  - Rutgers New Brunswick has 5 "campuses":
    - 3 in New Brunswick: College Avenue, Cook, Douglass
    - 2 in Piscataway: Livingston, Busch



#### **Destination Address**

#### Do you know your proper destination address?

- In the event of unavailable wifi or internet connection, students are encouraged to print/write down their proper destination address on a piece of paper and pack it in their carry-on luggage and/or their backpack.
- You will be asked your destination address at the airport Immigration and Customs. The address should be written clearly in English in case you need to ask for help.
- Most addresses in the US are simple and follows this example convention:



- Sometimes, 495 could be a house number on Grove Street, and not a street number. In that case, the address would be as follows: 495 Grove Street, New York, NY 10014, USA
  - Keep in mind that sometimes mail addresses are not always the same as your street addresses, particularly for dormitories.

#### **Destination Address – On-Campus Dorms**

#### • Dorm Keys:

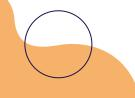
- If your destination is a dorm on-campus, it is important to know that you will have to pick up your dorm keys that are available only at certain times. If you are arriving before or after that time frame, you should stay at a hotel nearby to collect your keys later. Contact Rutgers Housing for key pick-up hours.
- Your dorm should also have an assigned residential assistant (RA) so you should have their phone number or the Rutgers police department's number if you need.

#### • Dorm Addresses:

- Keep in mind to try to plan your route ahead of time, double check your destination/routes to make sure they are correct, and utilize the street view in apps like Google maps to visualize your destination.
- Some dorm addresses might not show up on Google maps, so make sure you double check that the addresses are the correct location. Example below:
   DORM NAME: Newell Apartments STREET ADDRESS: 45 Biel Rd, New Brunswick, NJ 08901

### Getting to Campus from the Airport

- There are many options for ground transportation from the airport to campus, including car services (Taxis, Lyft/Uber), shuttle buses, subways, and trains.
- If you land in J.F.K. International Airport, you can also catch a shuttle van to Newark Liberty International Airport, then take the NJ Transit train towards Trenton, straight to New Brunswick. Reservations for shuttle van services are strongly recommended.
- \*Personal Experience and Recommendation is the ETS Air Shuttle in the link below \*
  - More information <u>https://www.newarkairport.com/at-airport/on-airport-bus</u>
- Students are encouraged to download mobile map apps such as Apple Maps or Google Maps, to help track their location, access public bus and train schedules, and for directions.
- We encourage you to arrive during daylight hours and weekday if possible.



### Arriving By Car

#### Do you have Uber or Lyft installed on your phone?

Estimated costs.

- Uber and Lyft are by far the safest & most popular transport apps in the U.S.
- Be sure to have them installed on your personal devices before you depart from your home country.
- Ensure that you have your payment method setup in these apps, card payments being the easiest option.Suggested: Use forex cards or cards that have international transactions "ON". Please confirm with your bank before flying.
- Note that some drivers will not accept rides that are very long distances, so plan ahead!

	T IEASE HULE LIIAL ACLUAI CUSIS UEPEHU UH LIIE LIIHE/UAY UT YUUT ATTIVAT		
	To New Brunswick Campus	To Newark Campus	
From EWR(Newark Liberty Airport)	~\$60	~\$25	
From JFK(John F Kennedy Airport)	~\$200	~\$130	

Please note that actual costs depend on the time/day of your arrival



### **Arriving By Trains**

Trains can be a cost effective way to travel. However, if you are carrying a lot of luggage/bags, it can be difficult to travel via train due to limited storage space, needed transfers, and quick boarding times.

- If you're landing at Newark Liberty International Airport (EWR) to New Brunswick:
  - Take the AirTrain Newark from your Arrival Terminal to Newark Liberty International Airport
  - You can then take the NJ Transit (NJT) train from Newark airport to New Brunswick (Cost ~\$10)
  - Tickets can be bought at the station or on the NJ Transit (NJT) app.
  - Please install the NJT app to familiarize yourself with the routes.
  - For New Brunswick you need to take the *Train to Trenton* (*Red Line Northeast Corridor Line*) and get off at New Brunswick station.



• Note - Trains do not operate between 12:30 AM and 5:30 AM

Traveling from JFK to New Brunswick requires you to change trains and buy multiple tickets. It is highly complex and is not recommended if you are not used to public transit systems.

### More on NJ Transit

- NJ Transit is the company that manages the trains inside New Jersey
- You can buy tickets 2 ways on your phone, or paper ticket at the kiosk at each station. You usually only need a **one-way adult ticket.** 
  - For paper tickets: you can pay using USD cash or a working credit/debit card. Usually cash needs to be exact example, if it cost \$15 for a ticket, you should not insert a \$20 bill or you will lose \$5. Some stations have an employee at a ticket window office to buy the ticket from
  - **To buy a ticket on your phone:** you will need wifi/internet connection. Do not open the ticket until you are about to board the train or it will expire. You should set up an account ahead of time and download the app before coming to NJ.
- If you forget to buy a ticket, you can buy once on board but it will cost more money. The train attendants only accept cash.
- You can plan your trip ahead of time using the Trip Planner function from NJ Transit



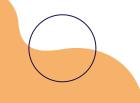


### **Other Trains**

- Amtrak is a train system used to travel long distances (such as Boston to Washington, DC)
- The **PATH** also travels through NJ and to NY, but has limited routes
- The (Long Island Railroad) LIRR operates only in New York

### Getting to Newark/RBHS

- When traveling to Newark, you may need to utilize the bus system, NJ Transit, Light Rail, or Path systems
- We suggest planning your route ahead of time to pick the best path for your final destination



### **Train Etiquette**

- Wait for passengers to exit the train before getting on and be mindful of how you occupy the space around you.
- The elderly, pregnant women, and people with injuries or disabilities get seat priority.
- Don't talk loudly or play loud music.
- Do not make a mess if you eat or drink and don't leave your garbage behind when you exit the train.
- Know your fare and schedule in advance, taking screenshots of your route on your phone.
- Do not hold the train door open.
- When riding on escalators, stay to the right side. Got something in your hand? That should stay on the right side, too. The left side of hallways, escalators, etc., should be left open for fast walkers, who are often people running to catch a connecting bus or train.
- Be mindful of what station you are arriving at in order to prevent traveling to the wrong station.
- Be sure you are on the correct side of track, as trains will travel in a certain direction.
- Never leave your bags unattended.
- Use the bathroom before you board the train.





### SIM Carriers and Cellular Data

#### How can you make/receive calls and texts and access data after landing?

- Once you have landed, make sure to connect to the Airport Wi-Fi which will enable you to be connected to the internet and update your close contacts of your safe arrival. Be sure to also use this time wisely to plan your route to your destination.
- Buying a SIM Card at the airports is expensive, and are sold at stalls or in vending machines.
- If you need data from your first day, try looking at eSIM plans instead, and subscribing to one before you leave your home country. Most new smartphones support eSIM service. Here is a list of eSIM compatible devices which is updated every month: <u>https://cellulardata.ubigi.com/ubigi-esim-compatible-devices/</u>
- A very valuable resource to look at Traveltomtom is an avid adventure traveler on the road for almost 11 years now having travelled to over 160 countries around the world. His blog post on eSIMs for the USA is extensive and the best place to know more about getting connected while in the USA. Link below.

https://www.traveltomtom.net/destinations/north-america/usa/best-esim-cards-for-usa

### SIM Carriers and Cellular Data

#### Things to keep in mind:

- 1. eSIMs only work on eSIM compatible and network-unlocked devices.
- 2. Check with the eSIM provider if the package is a data only package, or whether it also supports calling and messaging.
- 3. Remember to read all instructions about the provider such as when to activate, if there is an app that needs to be installed, among other things.
- 4. Be sure to select a plan that fits your needs, as needed temporarily, as you will eventually switch to another US based carrier with your friends or family.
- 5. You will also be provided with a Mint Mobile SIM card at orientation which you can use, or switch to another carrier, as mentioned above. Mint is a prepaid service offering of T-Mobile, quite affordable, and works off of T-Mobile's network.
  - Some recommended plans by Traveltomtom include the ones in the next slide; be sure to check the plans online as some offer 5G while others don't, if you care about that.
  - Make sure to check the individual eSIM providers' website to see more available plans.

SimOptions	<ul> <li>1 GB data for 30 days = \$9.90 USD</li> <li>6 GB data for 10 days = \$17.90 USD</li> <li>10 GB data for 30 days = \$24.90 USD</li> </ul>
Airalo	<ul> <li>1 GB data for 7 days = \$4.5 USD</li> <li>2 GB data for 15 days = \$8 USD</li> <li>3 GB data for 30 days = \$11 USD</li> <li>5 GB data for 30 days = \$16 USD</li> <li>10 GB data for 30 days = \$26 USD</li> </ul>
Nomad	<ul> <li>1 GB data for 7 days = \$5.5 USD</li> <li>3 GB data for 15 days = \$11 USD</li> <li>5 GB data for 15 days = \$14 USD</li> <li>10 GB data for 30 days = \$24 USD</li> </ul>
Ubigi	<ul> <li>500 MB data for 1 day = \$2.9 USD</li> <li>3 GB data for 30 days = \$8 USD</li> <li>10 GB data for 30 days = \$19 USD</li> </ul>

### Safety Tips

Your safety is our top priority. Here are some essential safety procedures to follow from the airport to your home destination:

- Stay aware of your surroundings and keep belongings secure at all times.
- Utilize licensed taxis or rideshare services for transportation from the airport.
- Keep your important documents and emergency contact information easily accessible.
- Learn local emergency numbers (911) and know the nearest medical facilities.
- Avoid walking alone at night and stick to well-lit and populated areas.
- Follow traffic rules and use designated crosswalks when crossing streets.
- Carry a portable phone battery charger in your carry on.
- Trust your instincts; if something feels uncomfortable or unsafe, seek assistance immediately.
- Stay connected with fellow students and participate in orientation programs for additional guidance.
- Remember, safety is everyone's responsibility. Enjoy your time in the US, and feel free to ask for help /if needed. Welcome aboard!



#### **Rutgers University Emergency Contact Information**

#### At the Airport:

- Be sure to treat the Customs and Border Protection (CBP) officer with respect and stay calm.
- Going through customs can take a long time, so please be prepared to wait a while. You may be sent to another room called "secondary inspection" if the officer needs more time to talk with you.
- You can call or email Rutgers Global International Student and Scholar Services during office hours (Monday, Tuesday, Thursday and Friday from 8:30 AM 5:00 PM) on:
  - Rutgers New Brunswick and RBHS (New Brunswick) Students: 848-932-7015; <u>ISSS-Students@global.rutgers.edu</u>
  - Rutgers RBHS (Newark) Students: 973-972-6138; <u>ISSS-RBHS@global.rutgers.edu</u>



• Outside of regular working hours, call the Rutgers University Police Department on the following: 732-932-7211 (New Brunswick) or 973-972-4491 (RBHS Newark).

Keep these contact details on a printed piece of paper. You may not have access to your phone if you are sent to a secondary inspection area.

### Helpful Links

- To know more about getting to campus from nearby airports, you can refer to this link: <u>https://global.rutgers.edu/getting-campus</u>
- If you need more information about pre and post arrival steps, you can refer to this link: <u>https://global.rutgers.edu/pre-and-post-arrival-steps</u>
- If you are concerned about how to prepare for your international trip and what to expect at a US port of entry, this link will help you: <a href="https://global.rutgers.edu/international-students-scholars/preparing-enter-united-states">https://global.rutgers.edu/international-students-scholars/preparing-enter-united-states</a>
- This link provides you the information you need to know about public transportation to the Newark Liberty International Airport: <a href="https://www.newarkairport.com/to-from-airport/public-transportation">https://www.newarkairport.com/to-from-airport/public-transportation</a>
- All necessary information about On Airport Bus can be found here: <u>https://www.newarkairport.com/at-airport/on-airport-bus</u>



### Helpful Links

• All necessary information you need to know about NJ Transit can be found in the links below: <u>https://www.njtransit.com/tickets/rail-tickets</u>

https://www.njtransit.com/services/how-to-ride

https://youtu.be/cfk2WFM73cc

https://content.njtransit.com/sites/default/files/pdfs/maps/NJT%20System%20Map%20April%202023.pdf

https://www.njtransit.com/news-events/whats-my-line

• Other transportation facilities:

How to use Uber: https://youtu.be/D8HI7Bg4Dqw

How to use Lyft: https://youtu.be/HobCUu4WViQ



# Thank you!

#### Email questions to isss-students@global.rutgers.edu



